

Household Highlights

Sara Olson

Director, Policy Division, Supplemental Nutrition & Safety Programs (SNAS)

Amber Grigley

Program Analyst, Food Distribution Operations Division, SNAS

Farah Ahmad

Program Analyst, Policy Division, SNAS

Daniel Karlstrum, RDN

Nutritionist, Food Safety & Nutrition Division, SNAS





Household Highlights – Quick Presentation Key



Household Operations Updates



Amber Grigley

Household Operations Branch (HOB)

The Commodity Supplemental Food Program (CSFP)

Food Distribution Program on Indian Reservations (FDPIR)

The Emergency Food Assistance Program (TEFAP)

- Entitlement
- Commodity Credit Corporation (CCC)
- Section 32 (Bonus)



AMS/FNS Partner to Purchase USDA Foods

Together, FNS and AMS develop product specifications and determine purchase and delivery schedules

Food and Nutrition Service (FNS):

- General oversight, regulation and administration of food assistance programs
- Liaison between USDA and State agencies
- Calculates and tracks State Entitlement
- Manages Entitlement Funding
- Offers product, accepts orders from States and monitors the flow of USDA Foods

Agricultural Marketing Service (AMS):

- Purchasing and delivery arm for USDA Foods
- Issues product solicitations
- Accepts bids from manufacturers
- Purchases products
- Manages Bonus Funding
- Ensures delivery to State-designated locations



Household Programs Ordering Schedule

LIVESTOCK QUARTERLY and MONTHLY CYCLES:		
• Beef:	• Pork:	
∘ Canned	Hams (Frozen)*	
· Chili	∘ Canned	
Stew Can	∘ Chops	
Frozen Beef:		
Fine Ground*		
For Delivery:	Due in WBSCM:	
January-March	September/October	
April-June	December	
July-September	March	
October-December	June	
Monthly purchases	See WBSCM	

DAIRY, GRAIN, PEANUT & OIL QUARTERLY and MONTHLY CYCLE:		
• Cheese*	• Pasta	
RTE Cereals	Peanuts	
 Flour Products 	 Peanut Butter 	
• UHT Milk	• Rice	
 Oil-All Products 	• Crackers	
Grits	• Tortillas	
For Delivery:	Due in WBSCM:	
January-March	September/October	
April-June	December	
July-September	March	
October-December	June	
Monthly purchases	See WBSCM	

SEASONAL (IDIQ) FRUIT AND VEGETABLE ANNUAL CYCLE:		
• Fruit (Canned):	Vegetables (Canned):	
Apricots	∘ Peas	
Peaches	 Green Beans 	
· Pears	∘ Corn	
 Mixed Fruit 	Carrots	
	∘ Potatoes	
	 Diced Tomatoes 	
For Delivery:	Due in WBSCM:	
October - September	March	



Household Programs Ordering Schedule

POULTRY & EGGS QUARTERLY CYCLES:	
Chicken (Shelf Stable)	
Frozen Chicken	• Eggs (Dried, Shell)
Split Breast	
 Whole Bagged 	
For Delivery:	Due in WBSCM:
January-March	September/October
April-June	December
July-September	March
October-December	June

FRUIT & VEGETABLE QUARTERLY CYCLE:	
Apple (Canned, Frozen)	Dried Fruit
 Beans (Canned, Dried) 	 Tomato Products
• Juices	• Soups
Dehydrated Potatoes	
For Delivery:	Due in WBSCM:
January-March	September/October
April-June	December
July-September	March
October-December	June

OTHER PURCHASES BI-ANNUAL CYCLE		
• Fresh:	Alaskan Pollock	
Apples	Catfish	
∘ Pears	Salmon	
Potatoes	• Tuna	
NFD Milk	• Processed Cereals	
For Delivery:	Due in WBSCM:	

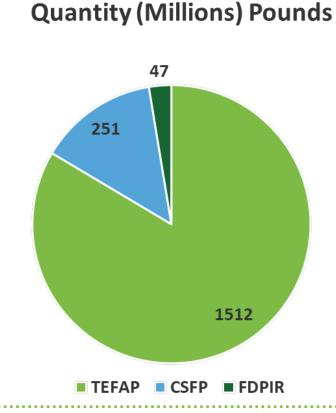
Due to the nature of these markets, purchases take place two or three times a year; see WBSCM for order by dates.



FY 2023 Household Program Purchases

FY 2023: \$2.7B Dollars / 1.8B Pounds of USDA Foods Purchased

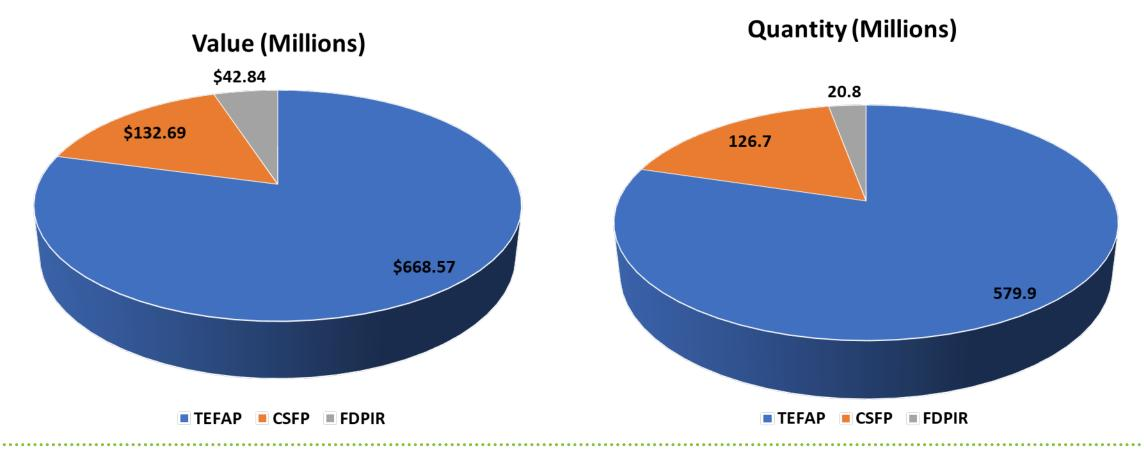






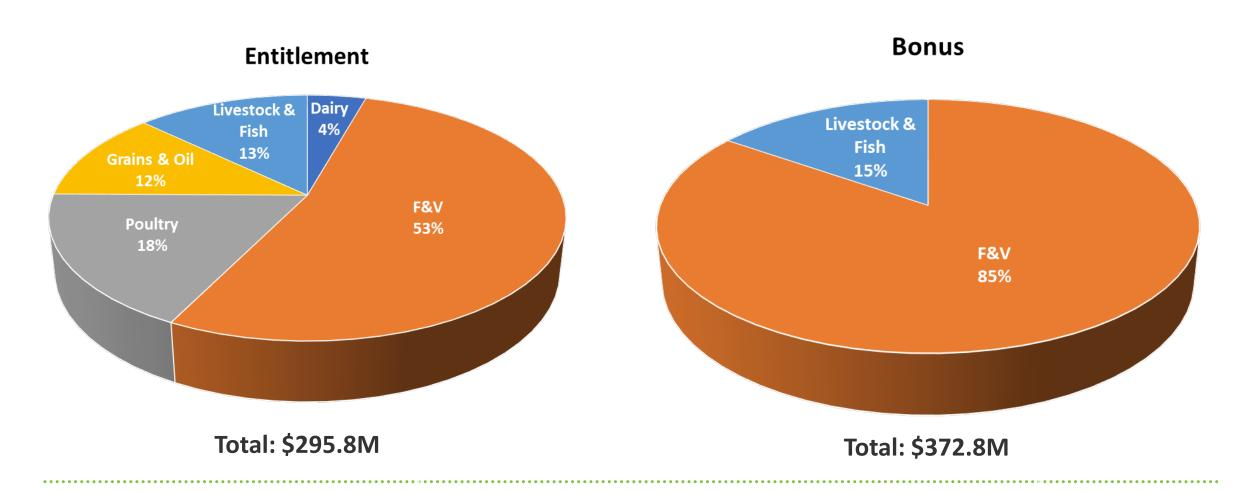
2024 Household Program Purchases

FY 2024 To Date: \$844.1M Dollars / 727M LB of Food



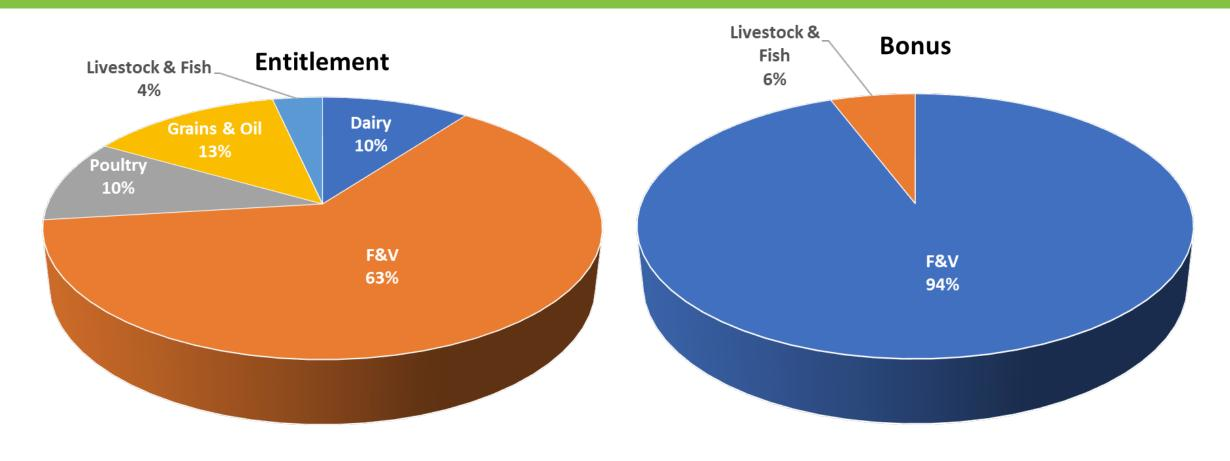


TEFAP 2024 Value by Food Group to Date





TEFAP 2024 Quantity by Food Group To Date



Total: 279.1M LB Total: 300.8M LB




FY 2023 Bonus USDA Foods Recap

- Delivery periods ranged from February 2023 to March 2024
- TEFAP Bonus Purchases
 - •\$955 million
 - 637 million pounds

Product Types	
Dried Fruit	
Nuts	
Fresh Citrus	
Fresh Peaches	
Lamb	
Fish	
Asparagus	
Canned and Frozen Fruit	
Sweet Potatoes	
Pork	
Dry Beans	



FY 2024 Bonus USDA Foods



- Delivery periods offered range from January 2024 through February 2025
- TEFAP Bonus Purchases to date:
 - \$448.8 million
 - 419.2 million pounds
- Products Include: Fresh Fruits, Processed Fruits, Nuts, Beans, Salmon, Shrimp, and Pork Products



TEFAP Ordering Options and Updates







PROGRAM

Policy Updates



Sara Olson and Farah Ahmad

Food Distribution Programs: Improving Access and Parity Proposed Rule

- Published: August 14, 2023
- Comment Period: August 14,
 2023 October 13, 2023
- Final Rule: Fall 2024





Final Rule: Partnerships with Faith-Based and Neighborhood Organizations



- Final rule published March 4, 2024
- Amends USDA's regulations at 7 CFR 16 to clarify:
 - Faith-based organizations' equal opportunity to participate in USDA programs
 - Beneficiaries' freedom from religious discrimination



Upcoming Policy Memos – Flexibilities in CSFP and TEFAP



Questions and Answers about
 Flexibilities in TEFAP to Streamline
 Distribution of Foods and Reduce Barriers
 to Participation

 Questions and Answers about Flexibilities in CSFP to Streamline Distribution of Foods and Reduce Barriers to Participation



CSFP FY 2024 Funding Update

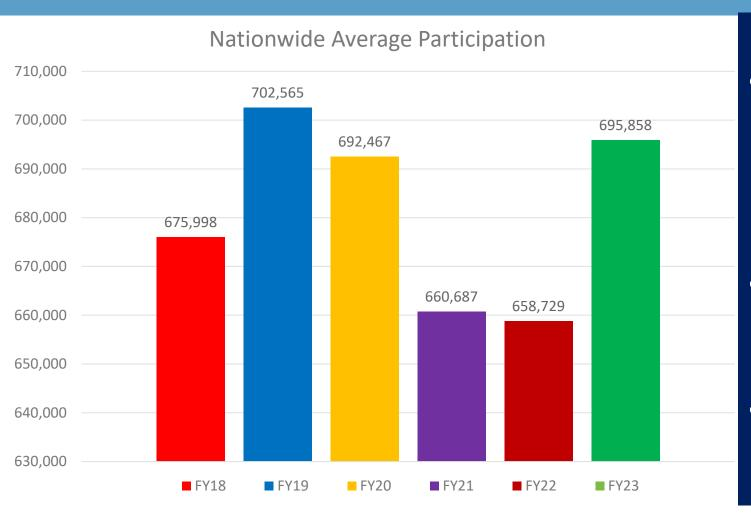


FY 2024 CSFP funding: \$389 Million

2024 Caseload



CSFP Participation



- All 50 States, The District of Columbia, Puerto Rico, and 8 Indian Tribal Organizations participate in CSFP
- FY22 Average Participation: 658,729
- FY23 Average
 Participation: 695,858



FD-154 – Guidance for Submitting Amendments to TEFAP State Plans



Standardize the submission and approval processes for TEFAP State plan amendments.





PROGRAM

TEFAP FY 2024 Funding Update

Funding Source	Total Funds
FY24 Entitlement Funding	\$461.500 million
FY24 Administrative Funding	\$80 million
Commodity Credit Corporation	\$943 million
Section 32 Bonus*	\$486.5 million
TEFAP Farm to Food Bank Projects**	\$3.772 million



^{*}Approved to date

^{**}Not provided to all States

Farm to Food Bank Projects





Reach and Resiliency

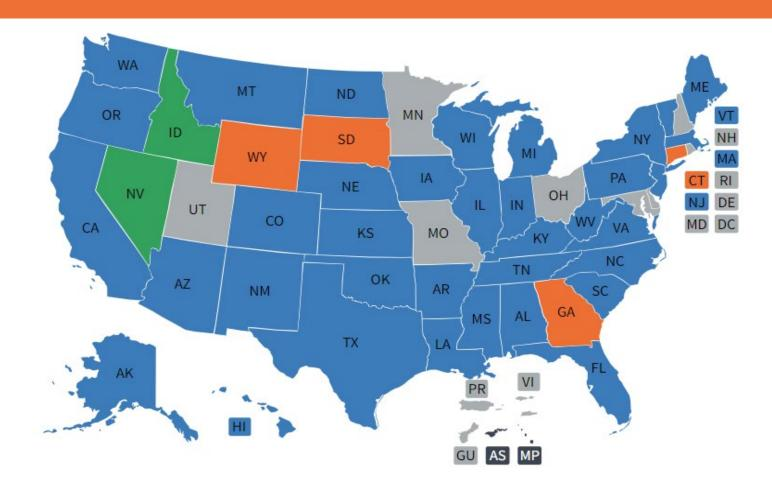






Reach and Resiliency

"With this grant, we can better serve the communities that benefit from TEFAP and continue our fight against hunger in Siouxland.....We are so grateful and excited to see how this will impact the community.""







Nutrition Services and Access Updates



Daniel Karlstrum

Data-Driven Decision Making





Improving Resources for Community Engagement







